

BPAM SUSTAINABILITY REPORT 2024

31 DECEMBER 2024



TABLE OF CONTENTS

- 3 INTRODUCTION
- **4** MATERIAL MATTERS
- 6 GOVERNANCE
- 9 SOCIAL
- **11** ENVIRONMENTAL

INTRODUCTION

We are pleased to present Bond Pricing Agency Malaysia's (BPAM) inaugural Sustainability Report, a significant milestone in our ongoing journey toward sustainable and responsible business practices.

Reporting Period, Reporting Framework, Scope and Frequency

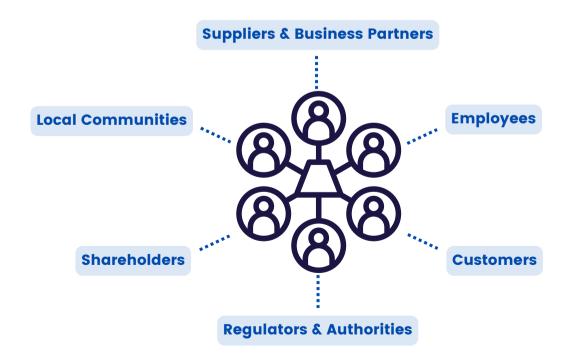
This annual report covers BPAM's business operations within Malaysia from 1 January 2024 to 31 December 2024, unless otherwise stated.

Addressing key issues identified through a materiality assessment, this report reflects our efforts to integrate sustainability into our core operations and decision-making processes.

The report has been prepared in accordance with the Simplified ESG Disclosure Guide (SEDG) for SMEs in Supply Chain, which is developed by Capital Markets Malaysia (CMM), an affiliate of the Securities Commission Malaysia (SC).

BPAM Stakeholders

The views and input of stakeholders are invaluable in helping us identify key areas where we can make the most significant impact. Our internal and external stakeholders are listed below:





OUR MATERIAL MATTERS

BPAM's first Sustainability Report includes our inaugural materiality assessment, through which 11 key ESG issues that matter most to our business and stakeholders have been identified. This ensures that our sustainability efforts are focused on the areas where we can drive the most meaningful impact.

meaningiui impaci.		
Material Topic	Definition	Stakeholders
Data Privacy and Cybersecurity	Data privacy and cybersecurity refers to BPAM's commitment in protecting privacy and security of digital information and BPAM's proactive management of cybersecurity risks to ensure trust, confidentiality, and resilience.	CustomersRegulators & Authorities
Governance Structure	Governance structure refers to the framework and processes by which BPAM's leadership ensures ethical and responsible business practices. It includes the composition and function of the board.	• All
Policy Commitments	Policy commitments represent guidelines, rules and procedures that govern the behaviour and decision-making of BPAM's stakeholders, to ensure that BPAM operates in an ethical and responsible manner, and that it upholds its legal and regulatory obligations.	· All
Risk Management and Reporting	Risk management and reporting involve the identification, assessment, and prioritisation of risks, followed by coordinated efforts to mitigate those risks.	• All
Anti-Corruption	Anti-corruption refers to the policies and procedures put in place by BPAM to prevent, detect, and respond to corrupt practices. It involves ensuring transparency, promoting integrity, and adhering to legal standards to combat corruption at all levels.	- All
Community Engagement	Community engagement at BPAM involves building relationships and fostering positive interactions within its operating communities. This includes investments in local market development, social and environmental initiatives, internship programs that enhance skill development, employability, and workforce diversity, as well as educational events that promote financial literacy	CustomersLocalCommunities

and economic empowerment. Together, these efforts align with sustainability and social responsibility objectives, benefiting both the community and BPAM.



Material Topic Definition Stakeholders

Diversity, Equity & Inclusion ("DEI") Diversity, equity, and inclusion refer to the intentional actions taken by BPAM to create a workplace where differences are valued, opportunities are provided equitably.

- **Employees**
- Local Communities

Employee Management

Employee management encompasses the strategies and processes used to attract, develop, and retain a productive workforce. This includes recruitment, training, performance management, compensation, benefits, and fostering a positive work culture that aligns with BPAM's goals.

Employees

Occupational Health and Safety Occupational health and safety involve the policies and procedures designed to protect employees from workplace hazards and ensure a safe working environment.

Employees

GHG Emissions

Emissions refer to the release of pollutants, particularly greenhouse gases, into the atmosphere as a result of BPAM's activities. Managing emissions involves identifying sources of pollution, measuring emissions, and implementing strategies to reduce them in line with environmental regulations and sustainability goals.

- Regulators & Authorities
- Shareholders
- Local
 Communities
- Suppliers & Business Partners

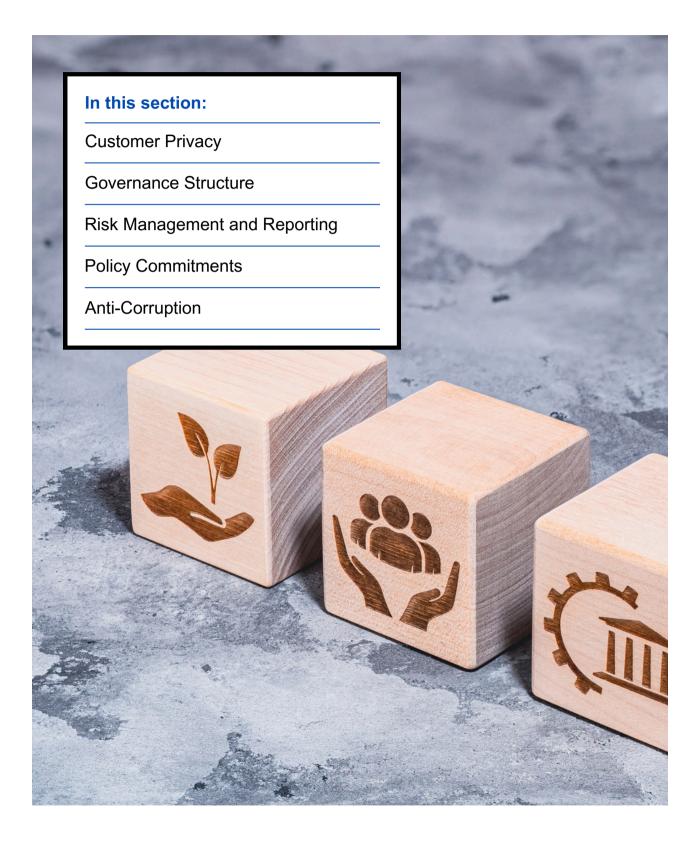
Energy Consumption

Energy, in the context of corporate responsibility, refers to the consumption and management of energy resources within BPAM. It includes strategies to use energy efficiently, transition to renewable energy sources, and reduce energy-related environmental impacts.

- Regulators & Authorities
- Shareholders
- Local Communities
- Suppliers & Business Partners



GOVERNANCE





2024 Performance Data Table - Governance

Indicator			Me	easurement Unit		024 December)		
Customer Privacy								
Number of customer data privacy complaints					Number		Nil	
Number of cybersecurity incidences				Number		Nil		
Governance Structur	e							
Number of directors				Number		6		
Company governance s	structure					Structure	Refer	chart below
Chief Executive Officer / Executive Director (Meor Amri Meor Ayob)			Audit, Risk Management a Sustainability Committee Nomination & Remunerati Committee			nmittee uneration		
Head of Corporate Services								
Legal & Finance, Investment Secretarial & Human Resources	Pricing	Dat Cont Manag	tent	Finar Engine & Res	eering	Corporate Client Relationship Management	Partnerships, Retail Products & Media	Information & Technology



2024 Performance Data Table - Governance

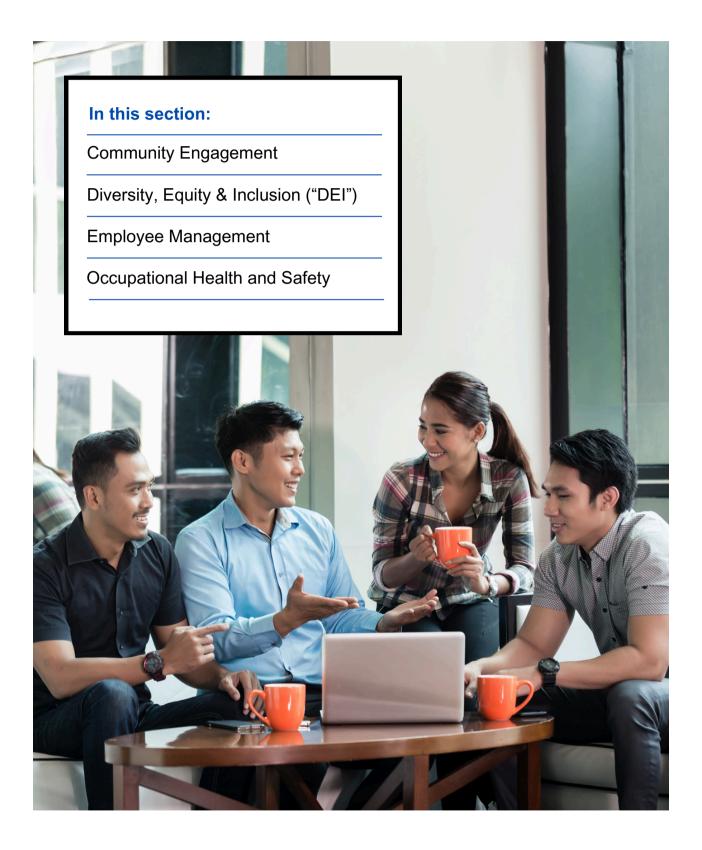
Indicator	Measurement	2024
Indicator	Unit	(as at 31 December
Risk Management and Reporting		
Year of last submitted audited financial report	Date	31 Dec 2024
List of company's operations and activities risks	As per BPAM's Internal Enterprise-Wide Management Report	
Policy Commitments		
List of company policies	List	Refer list below
BPAM Policies:		
Anti-Bribery and Anti-Corruption Policy		
2. Gifts, Entertainment Hospitality and Trave	l Policy	
Whistleblowing Policy		
4. Procurement Policy		
5. Investment Policy		
6. Workplace Safety and Health Policy		
7. Code of Business Conduct Policy		
8. IT General SOP		
 Password Policy 		
 Email Communication Policy 		
 Internet Usage Policy 		
Clear Desk Policy		
Bring Your Own Device Policy		
9. Laptop Policy		

Anti-Corruption		
Number of confirmed incidents of corruption, if any	Number	Nil
Nature of confirmed incidents of corruption, if any	Description	Nil
Number of employees trained on anti-bribery and anti- corruption	Number	38
Percentage of employees trained on anti-bribery and anti-corruption	Percentage	100



10. Code of Conduct for Business Partners

SOCIAL



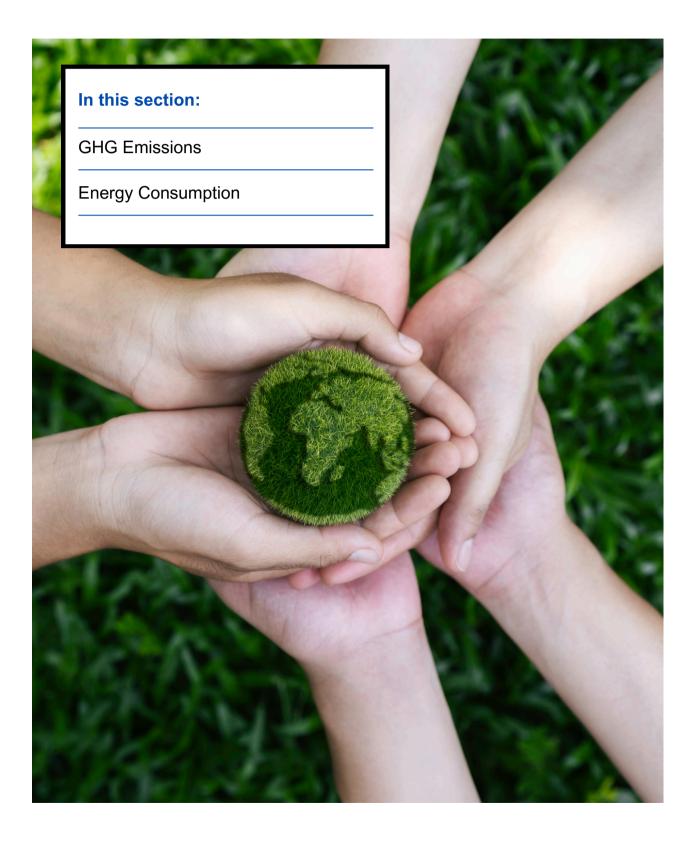


2024 Performance Data Table - Social

Indicator	Measuremen Unit	t 2024 (as at 31 December)
Community Engagement		
Total value of community investment and donations (including internship programme)	MYR	41,987
Number of educational events	Number	8
Diversity, Equity & Inclusion ("DEI")		
Percentage of employees by gender		
 Male 	Percent	34.2
• Female	Percent	65.8
Percentage of employees by age		
• Below 30	Percent	31.6
• 30 - 50	Percent	63.1
• Above 50	Percent	5.3
Percentage of directors by gender		
• Male	Percent	83.3
• Female	Percent	16.7
Percentage of directors by age		
• 50 and Below	Percent	0
• Above 50	Percent	100
Employee Management		
Average hours of training per employee ** For the annual KPI period from 1st Sep 2023 to 31st Aug 2024	Hours	32.7**
Turnover rate	Percent	2.6
Occupational Health and Safety		
Number of fatalities	Number	Nil
Number of injuries	Number	Nil
Average absenteeism due to sick leave per employee	Percent	0.9



ENVIRONMENTAL





2024 Performance Data Table - Environmental

Indicator	Measurement Unit	2024 (as at 31 December)
GHG Emissions		
Total Scope 1 GHG emissions	tCO2e	Nil
Total Scope 2 GHG emissions	tCO2e	66.2
Emissions per unit of revenue: Scope 2	tCO2e/MYR Million	3.4
Energy Consumption		
Renewable fuel sources	Kilowatt-hour	0.0
Non-renewable fuel sources	Kilowatt-hour	85,486.0
Electricity	Kilowatt-hour	42,992.0
Cooling	Kilowatt-hour	42,494.0



DISCLAIMER

This report was developed based on existing information and may contain forward-looking statements. Forward-looking statements include, but are not limited to, statements and information regarding BPAM's sustainability goals, emissions reduction targets and other climate change and sustainability related matters (including actions, potential impacts and risks associated therewith) and are based on existing expectations and assumptions of management. Forward-looking statements are not historical facts, nor does it guarantee any future performance or outcomes.

Information in this report is intended solely for the purpose of providing general information on BPAM's environmental, social and governance disclosure and is not intended for trading or any other purposes.

Information provided in this report are provided on an "as is" basis, BPAM provides no warranties or representations of any kind, either express or implied, including, but not limited to, warranties of title or implied warranties of fitness for a particular purpose, accuracy, correctness, non-infringement, timeliness, completeness, or that the information is always up-to-date. Unless otherwise stated, the information and data in this content has not been audited or assured. Some of the information and data in this content may have been obtained from public or other third-party sources and has not been independently verified.

None of the information in this report constitutes a solicitation, offer, opinion, or recommendation by BPAM to provide legal, tax, accounting, environmental, social and governance matters, or investment advice or services regarding any security or investment.





Bond Pricing Agency Malaysia Sdn Bhd

Registration No: 200401028895 (667403-U)

Serving the Malaysian Market Since 2004 17-8 & 19-8, The Boulevard, Mid Valley City Lingkaran Syed Putra 59200 Kuala Lumpur MALAYSIA

GL: +603 2772 0899 | F: +603 2772 0887